

# **S500**

# 5 mm x 20 mm Fast-acting glass tube fuses





#### **Product features**

- · Fast-acting, low breaking capacity
- Optional axial leads available
- 5 mm x 20 mm physical size
- Glass tube with silver-plated (32-125 mA) and nickelplated (160 mA-10 A) endcaps
- Designed to IEC 60127-2 (160 mA-10 A)

Electrical Characteristics								
	1.5 ln	2.1 ln	2.7	5 In	4	10 ln		
l <sub>n</sub>	min	max	min max		min	max	max	
32mA-125mA	60 min	30 min	-	ı	-	-	ı	
160mA-6.3A	60 min	30 min	50 ms	2 sec	10 ms	300 ms	20 ms	
8A-10A	30 min	30 min	50 ms	2 sec	10 ms	400 ms	40 ms	

### **Agency information**

• cURus: File E19180, Guide JDYX2, JDYX8

· CSA Component Acceptance: File

• SEMKO Approval: File 414552 VDE Approval: File 40014109 • BSI Approval: File KM55676 • IMQ Approval: File CA03.00097

• CCC Approval: File 2005010207155694

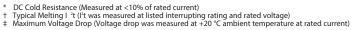
#### **Ordering information**

Specify product code

Insert packaging code prefix before part number. E.g. BK/S500-32-R

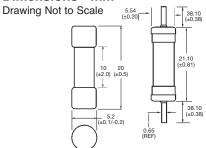
- Ratings above 6.3 A have a 0.8 mm diameter lead (axial lead)
- Specify option code if desired
- For axial leads, insert "V" between catalog series and amp rating. E.g. S500-V-100-R

			Speci	fications								
	Voltage	Interrupting Rating	Typical DC	Typical	Maximum							
Part Number	Rating	(amps) at Rated	Cold Resistance	Melting I 2t	Voltage	oltage Agency Approval			ovals			
	Vac	Voltage (50Hz) Vac	(Ω)*	ACŤ	Drop (mV)‡	cURus	CSA	ccć	BSI	VDE	SEMKO	IMQ
S500-32-R	250	35	40	0.000047	3200							
S500-40-R	250	35	25	0.00011	2500							
S500-50-R	250	35	17	0.00020	2400							
S500-63-R	250	35	125	0.00057	2000							
S500-80-R	250	35	5.0	0.0012	1200							
S500-100-R	250	35	3.8	0.003	1100							
S500-125-R	250	35	2.8	0.005	1000							
S500-160-R	250	35	9.1	0.008	2000	Х	Х	Х	Х	Χ	Х	Х
S500-200-R	250	35	6.8	0.016	1700	Х	Х	Х	Х	Х	Х	Х
S500-250-R	250	35	4.3	0.28	1400	Х	Х	Х	Х	Х	Х	Х
S500-315-R	250	35	3.1	0.58	1300	Х	Х	Х	Х	Х	Х	Х
S500-400-R	250	35	2.0	0.18	1100	Х	Х	Х	Х	Х	Х	Х
S500-500-R	250	35	0.26	0.18	220	Х	Х	Х	Х	Х	Х	Х
S500-630-R	250	35	0.20	0.35	220	Х	Х	Х	Х	Х	Х	Х
S500-800-R	250	35	0.14	0.67	190	Х	Х	Х	Х	Х	Х	Х
S500-1-R	250	35	0.125	0.60	200	Х	Х	Х	Х	Х	Х	Х
S500-1.25-R	250	35	0.096	0.84	200	X	Χ	Х	Х	Χ	X	X
S500-1.6-R	250	35	0.066	1.6	190	X	Χ	Х	Х	Χ	X	X
S500-2-R	250	35	0.043	4.2	150	Х	Х	Χ	Χ	Χ	Х	Х
S500-2.5-R	250	35	0.034	6.1	150	X	Χ	Χ	Χ	Χ	X	Х
S500-3.15-R	250	35	0.025	13	130	X	X	Х	Х	Χ	X	X
S500-4-R	250	40	0.021	22	130	Х	Х	X	Х	Х	Х	Х
S500-5-R	250	50	0.014	42	120	Х	X	Х	Х	Χ	Х	X
S500-6.3-R	250	63	0.010	69	120	Х	Х	Х	Х	Χ	Х	Х
S500-8-R	250	80	0.010	N/A	120	X	Х		Х	Х	X	
S500-10-R	250	100	0.008	N/A	120	X	Х		Х	Χ	X	

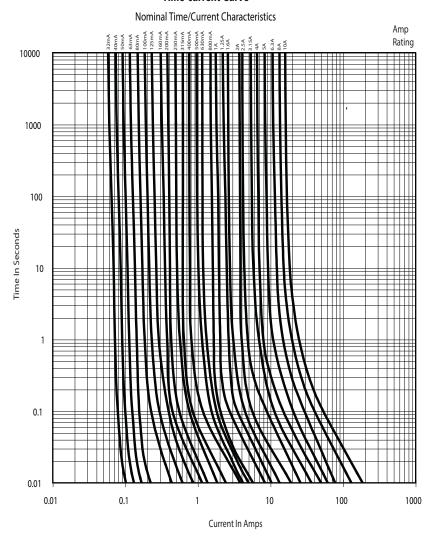




#### **Dimensions - mm**



## **Time-current Curve**



Packaging Code			
Packaging Prefix	Description		
BK	100 fuses packed into a cardboard carton		
BK1*	1,000 fuses packed into a poly bag		

\* Not available for axial lead version

	Option Code
Option Code	Description
V	Axial leads - copper tinned wire with nickel plated brass endcaps

Life Support Policy: Eaton does not authorize the use of any of its products for use in life support devices or systems without the express written approval of an officer of the Company. Life support systems are devices which support or sustain life, and whose failure to perform, when properly used in accordance with instructions for use provided in the labeling, can be reasonably expected to result in significant injury to the user.

Eaton reserves the right, without notice, to change design or construction of any products and to discontinue or limit distribution of any products. Eaton also reserves the right to change or update, without notice, any technical information contained in this bulletin.

#### Eaton

Electronics Division

1000 Eaton Boulevard Cleveland, OH 44122 United States eaton.com/electronics

© 2019 Eaton All Rights Reserved Printed in USA
Publication No. 2052 BU-SB08761 August 2019

Eaton is a registered trademark.

All other trademarks are property of their respective owners.

